


RGS-P9000 Series

Managed Cyber-hardened IEC 61850-3 modular rack mount managed Gigabit Ethernet switch with 4 slots



Features

- Developed according to IEC 62443-4-1 and certified with the IEC 62443-4-2 industrial cybersecurity standards
- Designed for power substation / Railway application and fully compliant with the requirement of IEC 61850-3 and IEEE 1613
- Modular designed makes network planning easy
- Supports O-Ring (recovery time < 30ms) and MSTP (RSTP/STP compatible) for Ethernet Redundancy</p>
- > **O-Chain** allow multiple redundant network rings
- Supports standard IEC 62439-2 MRP (Media Redundancy Protocol) function
- Supports IEEE 1588v2 clock Synchronization(process Bus)
- Supports IPV6 new internet protocol version
- Supports Modbus TCP protocol, MMS sever Protocol
- VLAN unaware : Supports priority-tagged frames to be received by specific IEDs
- Provided HTTPS/SSH protocol to enhance network security
- Supports IEEE 802.3az Energy-Efficient Ethernet technology
- Supports SMTP client and SNTP server protocol
- Supports application-based QoS management
- Supports Device Binding security function
- Supports DOS/DDOS auto prevention
- IGMP v1/v2/v3 (IGMP snooping support) for filtering multicast traffic
- Supports SNMP v1/v2c/v3 & RMON & 802.1Q VLAN Network Management
- Supports port mirror function to monitor port data
- Support ACL and 802.1x User Authentication for security
- Supports 10K Bytes Jumbo Frame
- Supports HRS/PRP module for redundant network
- > Multiple notification for warning of unexpected event
- Web-based ,Telnet, Console (CLI), and Windows utility (Open-Vision) configuration
- Support LLDP Protocol
- Support **DBU-01** backup unit device to quickly backup/restore configuration
- Supports redundant power inputs with optional voltage range
- > 19 inches rack mountable design













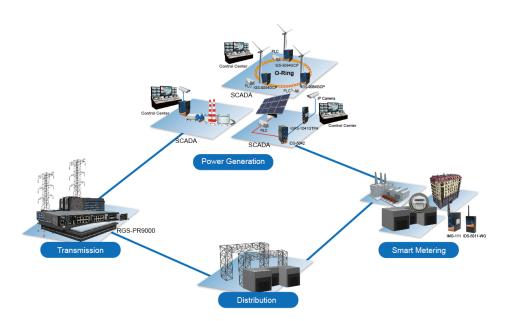




Introduction

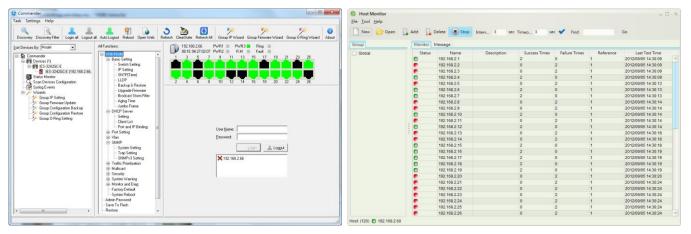
RGS-P9000 is Layer-2 modular managed redundant ring Ethernet switch with 4 slots. The switch is designed for power substation application and rolling stock application, fully compliant with the requirement of IEC 61850-3 and IEEE 1613. With completely support of Ethernet Redundancy protocol, **O-Ring** (recovery time < 30ms over 250 units of connection) and MSTP (RSTP/STP compatible) can protect your mission-critical applications from network interruptions or temporary malfunctions with its fast recovery technology. And support wide operating temperature from -40 °C to 85 °C (**If use 10G SFP module then operating temperature is -20** °C ~ **60** °C). RGS-PR9000 can also be managed centralized and convenient by Open-Vision, as well as the Web-based interface, Telnet and console (CLI) configuration. Therefore, the switch is one of the most reliable choice for highly-managed and Fiber Ethernet power substation and rolling stock application.

- O-Ring: O-Ring is ORing's proprietary redundant ring technology, with recovery time of less 30 milliseconds and up to 250 nodes. The O-Ring redundant ring technology can protect mission-critical application from network interruptions or temporary malfunction with its fast recover technology.
- O-Chain: O-Chain is the revolutionary network redundancy technology that provides the add-on network redundancy topology for any backbone network, O-Chain allows multiple redundant network rings of different redundancy protocols to join and function together as a larger and more robust compound network topology. O-Chain providing ease-of-use while maximizing fault-recovery swiftness, flexibility, compatibility, and cost-effectiveness in one set of network redundancy topology.
- MRP: Media Redundancy Protocol (MRP) is a data network protocol standardized by the IEC 62439-2. It allows
 rings of Ethernet switches to overcome any single failure with recovery time much faster than achievable with
 Spanning Tree Protocol.
- Application-Based QoS: The switch also support application-based QoS. Application-based QoS can set highest
 priority for data stream according to TCP/UDP port number.
- **Device Binding Function :** ORing special Device Binding function can only permit allowed IP address with MAC address to access the network. Hacker cannot access the IP surveillance network without permission. It can avoid hacker from stealing video privacy data and attacking IP camera, NVR and controllers.
- Advanced DOS/DDOS Auto Prevention: The switch also provided advanced DOS/DDOS auto prevention. If there is any IP flow become big in short time, the switch will lock the source IP address for certain time to prevent the attack. It's hardware based prevention so it can prevent DOS/DDOS attack immediately and completely.
- Modbus TCP: This is a Modbus variant used for communications over TCP/IP networks.
- IEEE 802.3az Energy-Efficient Ethernet: This is a set of enhancements to the twisted-pair and backplane Ethernet family of networking standards that will allow for less power consumption during periods of low data activity. The intention was to reduce power consumption by 50% or more.
- **IEEE 1588V2 Technology :** The IEEE 1588V2 technology can fulfill precision time synchronization requirements for protection and control applications.
- Modular Designed: Modular designed can makes network planning easy and allow greater flexibility by letting you install other Ethernet/Optical fiber modular.

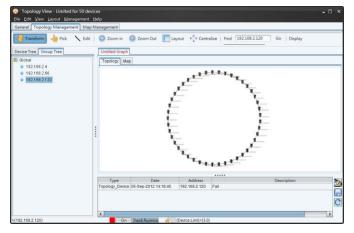


Open-Vision

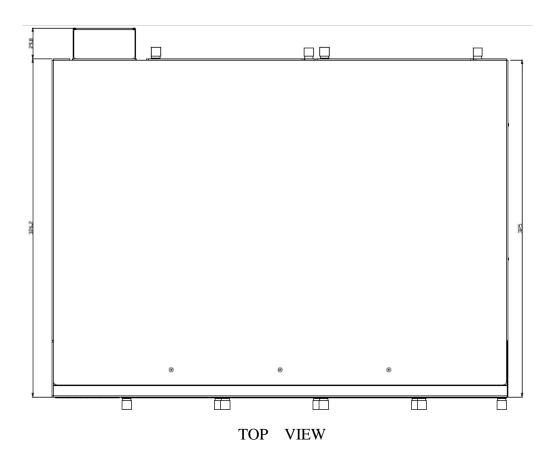
ORing's switches are intelligent switches. Different from other traditional redundant switches, ORing provides a set of Windows utility (Open-Vision) for user to manage and monitor all of industrial Ethernet switches on the industrial network.

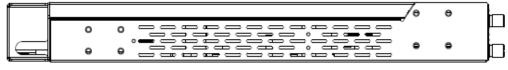


Commander Host Monitor

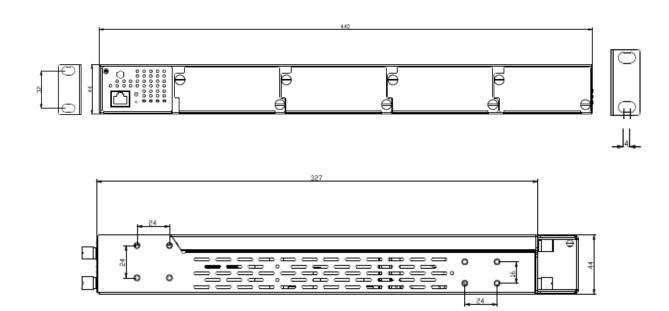


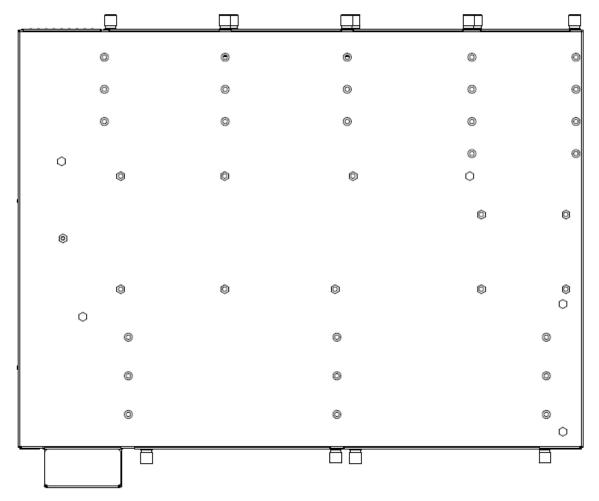
Topology View



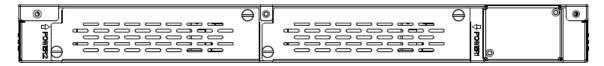


FRONT VIEW





BOTTOM VIEW



BACK VIEW

ORing Switch Model	RGS-P9000-LV	RGS-P9000-HV		
Physical Ports				
Slot Number	4 (up to 3 slots for 8x1G ports and	4 (up to 3 slots for 8x1G ports and 1 slot for 4x10G port)		
Technology				
Ethernet Standards MAC Table Packet Buffer	IEEE 802.3 for 10Base-T IEEE 802.3u for 100Base-TX and 100Base-FX IEEE 802.3ab for 1000Base-T IEEE 802.z for 1000Base-X IEEE 802.3ae for 10Gigabit Ethernet IEEE 802.3x for Flow control IEEE 802.3d for LACP (Link Aggregation Control Protocol) IEEE 802.1p for COS (Class of Service) IEEE 802.1Q for VLAN Tagging IEEE 802.1w for RSTP (Rapid Spanning Tree Protocol) IEEE 802.1s for MSTP (Multiple Spanning Tree Protocol) IEEE 802.1x for Authentication IEEE 802.1AB for LLDP (Link Layer Discovery Protocol) 32k 32Mbits			
Flash Memory	128Mbits			
DRAM Size	1Gbits			
Jumbo frame	Up to 10K Bytes			
Priority Queues	8			
Processing	Store-and-Forward			
Switch Properties	Switching latency: 7 us Switching bandwidth: 128Gbps Max. Number of Available VLANs: 4095 VLAN ID range: VID 1 to 4094 IGMP multicast groups: 128 for each VLAN Port rate limiting: User Define			
Security Features	Device Binding security feature Enable/disable ports, MAC based port security Port based network access control (802.1x) MAC-based authentication (802.1x) VLAN (802.1Q) to segregate and secure network traffic Radius centralized password management SNMPv3 encrypted authentication and access security Https / SSH enhance network security Web and CLI authentication and authorization IP source guard			
Software Features	IEEE 1588v2 clock synchronization(process Bus) IEEE 802.1D Bridge, auto MAC address learning/aging and MAC addre MSTP (RSTP/STP compatible) Redundant Ring (O-Ring) with recovery time less than 30ms TOS/Diffserv supported Quality of Service (802.1p) for real-time traffic VLAN (802.1Q) with VLAN tagging Guest VLAN GVRP IGMP v2/v3 Snooping Application-based QoS management DOS/DDOS auto prevention Port configuration, status, statistics, monitoring, security DHCP Server/Client/Relay Modbus TCP,MMS server SMTP Client SNTP server Firmware upgrade and configuration backup and restore	ess (static)		
Network Redundancy	O-Ring O-Chain MRP MSTP (RSTP/STP compatible) ERPS (Ethernet Ring Protection Switching) HSR/RPR (High-availability Seamless Redundancy - optional module)			

	-IEC 6243	39-3 Clause 4 (PRP) and Clause 5 (HSR) compliant	
RS-232 Serial Console Port	RS-232 in RJ-45 connector with console cable. 115200bps, 8, N, 1		
LED Indicators			
System Ready Indicator (PWR)	Green: Indicates that the system ready. The LED is blinking when the system is upgrading firmware		
Power Indicator (PWR1 / PWR2)	Green : Power LED x 2		
Ring Master Indicator (R.M.)	Green: Indicates that the system is operating in O-Ring Master mode		
O-Ring Indicator (Ring)	Green : Indicates that the system operating in O-Ring mode Green Blinking: Indicates that the Ring is broken.		
Fault Indicator (Fault)	Amber : Indicate unexpected event occurred		
Reset To Default Running Indicator (DEF)	Green : System resets to default configuration		
Supervisor Login Indicator (RMT)	Green: System is accessed remotely		
Smart LED Display system	Link/Act(LINK) / Speed(SPD) / Duplex(FDX) / Remote (RMT) green LED indicator x 4 Mode select Button (MODE): Link/Act(LINK) / Speed(SPD) / Duplex(FDX) / Remote (RMT) mode select button Port 1 ~ 28 Link/Act(LK/ACT) LED show: Green x 28 Port 1 ~ 28 SPD: Green for 1000Mbps, Amber for 10/100Mbps Port 1 ~ 28 FDX: Green for Full Duplex; Amber for Half Duplex		
ault Contact			
Relay	Relay outp	out to carry capacity of 1A at 24VDC	
Power			
Redundant power input modular	Dual 24/48	BVDC (24~72VDC) power inputs at terminal block	Dual100-240(85~264) VAC /125~300(88~300) VDC power inputs at terminal block
Power consumption (Typ.)	46Watts max. 43.5Watts max.		
Overload current protection	Present		
Physical Characteristic			
Enclosure	19 inches rack mountable		
	IP-30		
Weight (g)	6,450g 6,600g		6,600g
Dimension (W x D x H)	440 (W) x 356 (D) x 44 (H) mm (17.32x14x1.73 inch)		
Environmental	ı		
Storage Temperature		C (-40 to 185°F)	
	24VDC~ 36VDC	10G SFP+ module absent : -40 to 75°C 10G SFP+ module used: -20 to 50 °C	10G SFP+ module absent : -40 to 85°C
Operating Temperature	36VDC~	10G SFP+ module absent : -40 to 85°C	10G SFP+ module used: -20 to 60 °C
0 11 11 11	72VDC 10G SFP+ module used: -20 to 60 °C		
Operating Humidity	5% to 95%	6 Non-condensing	
Regulatory Approvals	150 62442	44 150 (2442 4.2	
Industrial Cybersecurity	IEC 62443-4-1, IEC 62443-4-2		
EMC	CE EMC (EN 55032, EN 55035), FCC Part 15B, IEC 61850-3, IEEE 1613,		
EMI		CISPR32, EN 61000-3-2, EN 61000-3-3, FCC Part 15B cl	
EMS	EN 55032(IEC/EN 61000-4-2 (ESD), IEC/EN 61000-4-3 (RS),IEC/EN 61000-4-4 (EFT), IEC/EN 61000-4-5 (Surge), IEC/EN 61000-4-6 (CS), IEC/EN 61000-4-8(PFMF), IEC/EN 61000-4-11 (DIP)), EN 61000-6-2		
Shock	IEC 60068-2-27		
Free Fall	IEC 60068-2-31		
Vibration	IEC 60068-2-6		
Safety	EN62368-1 , UL 61010-1, EN60950-1, IEC60950-1, UL60950-1		
ITS Transport	NEMA TS2		
MTBF	246,537hd	purs	316,958hours
Warranty	5 years		

Ordering Information

	Model Name	Description
RGS-P9000-LV RGS-P9000-HV_US RGS-P9000-HV_UK RGS-P9000-HV_EU RGS-P9000-HV_JP RGS-P9000-HV_AU	RGS-P9000-LV	Industrial IEC 61850-3 modular rack mount managed Gigabit Ethernet switch with 4 slots,
		low-voltage power input
	RGS-P9000-HV US	Industrial IEC 61850-3 modular rack mount managed Gigabit Ethernet switch with 4 slots,
	NGG 1 3000 111_00	high-voltage power input, US power cord
	RGS-P9000-HV UK	Industrial IEC 61850-3 modular rack mount managed Gigabit Ethernet switch with 4 slots,
		high-voltage power input, UK power cord
	RGS-P9000-HV FII	Industrial IEC 61850-3 modular rack mount managed Gigabit Ethernet switch with 4 slots,
	NGO 1 3000 111	high-voltage power input, EU power cord
	RGS-P9000-HV .IP	Industrial IEC 61850-3 modular rack mount managed Gigabit Ethernet switch with 4 slots,
		high-voltage power input, JP power cord
	RGS-P9000-HV AU	Industrial IEC 61850-3 modular rack mount managed Gigabit Ethernet switch with 4 slots,
		high-voltage power input, AU power cord

Packing List

- RGS-P9000 x 1
- ORing Tool CD x 1
- Quick Installation Guide x 1

- Rack-mount Kit x 1
- Console Cable x 1

Optional Accessories

- Open-Vision M500: Powerful Network Management Windows Utility Suit, 500 IP devices
- SFP100 series : 100Mbps SFP optical transceiver
- SFP 1G series : 1Gbps SFP optical transceiver
- SFP 10G series : 10Gbps SFP optical transceiver
- DR/SDR/DRP Series DIN-Rail power supply
- DBU-01 : backup unit device

Optional Module



For 10G slot:

SWM-02GP+_4

Industrial 2-port 10G SFP+ module with 2x10GBase-X, SFP+ socket



For 10G slot:

SWM-04GP+_4

Industrial 4-port 10G SFP+ module with 4x10GBase-X SFP+ ports



For 10G slot:

SWM-04GP_4

Industrial 4-port Gigabit fiber module with 4x1GBase-X SFP ports



For 10G slot:

SWM-04GF-MM/SS-SC_4

Industrial 4-port Gigabit fiber module with 4x1000Base-FX SC Fiber ports



For 10G slot:

SWM-04GF-MM/SS-ST_4

Industrial 4-port Gigabit fiber module with 4x1000Base-FX ST Fiber ports



For 1G slot:

SWM-80GT

Industrial 8-port Gigabit Ethernet switch module with 8x10/100/1000Base-T(X) ports



For 1G slot:

SWM-08GP

Industrial 8-port Gigabit fiber module with 8x100/1000Base-X, SFP socket



For 1G slot:

SWM-04GF-MM/SS-SC

Industrial 4-port Gigabit fiber module with 4x1000Base-FX SC Fiber ports



For 1G slot:

SWM-04FX-MM/SS-SC

Industrial 4-port fiber module with 4x100Base-FX SC Fiber ports



For 1G slot:

SWM-04GF-MM/SS-ST

Industrial 4-port Gigabit fiber module with 4x1000Base-FX ST Fiber ports



For 1G slot:

SWM-04FX-MM/SS-ST

Industrial 4-port fiber module with 4x100Base-FX ST Fiber ports



For 1G slot:

SWM-20GT-HSR

Industrial 2-port 100/1000 SFP combo HSR /PRP modular IEC 62439-3 Clause 4 (PRP) and Clause 5 (HSR) compliant