

## CPGS-9080-C

3U CompactPCI EN50155 8-port managed Gigabit Ethernet switch with 8x10/100/1000Base-T(X) in CompactPCI socket

# **Features**

- Leading EN50155 compliant Ethernet switch for rolling stock application
- Supports 3U and 4HP CompactPCI form factor and hot swapping
- PICMG 2.0 specification compatible
- Support 8x10/100/1000Base-T(X) ports in CompactPCI sockets
- Support Jumbo frame up to 9.6K Bytes
- Supports O-Ring (recovery time < 30ms over 250 units of connection), MSTP/RSTP/STP (IEEE 802.1s/w/D) for Ethernet Redundancy
- O-Chain allow multiple redundant network rings
- Support IEC 62439-2 MRP\*NOTE (Media Redundancy Protocol) function
- Supports IPV6 new internet protocol version
- Support Modbus TCP protocol
- Support IEEE 802.3az Energy-Efficient Ethernet technology
- Provided HTTPS/SSH protocol to enhance network security
- Supports SMTP client
- Supports IP-based bandwidth management
- Supports application-based QoS management
- Supports Device Binding security function
- Supports DOS/DDOS auto prevention
- Supports SSH/Https security function
- IGMP v2/v3 (IGMP snooping support) for filtering multicast traffic
- Supports SNMP v1/v2c/v3, RMON and 802.1Q VLAN Network Management
- Support ACL, TACACS+ and 802.1x User Authentication for security
- Multiple notification for warning of unexpected event
- Windows utility (Open-Vision) support centralized management and configurable by Web-based interface, Telnet and Console (CLI)
- Support LLDP Protocol
- Support hot-swappable technology





















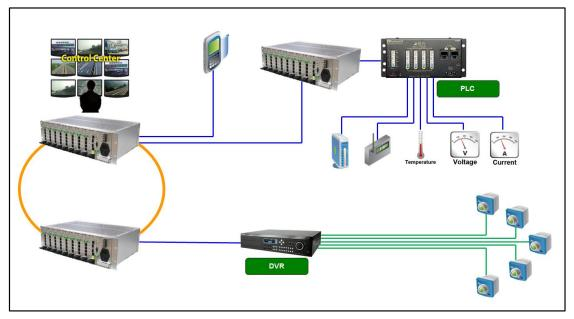
#### Introduction

ORing's CompactPCI series Ethernet switches are designed for industrial applications, such as factory automation, vehicle, and railway applications. CPGS-9080-C is CompactPCI managed redundant ring Ethernet switch with 8x10/100/1000Base-T(X) ports in CompactPCI socket which is specifically designed for the toughest and fully compliant with EN50155 requirement. The switch support Ethernet Redundancy protocol, O-Ring (recovery time < 30ms over 250 units of connection), O-Chain, MRP\*NOTE and MSTP (RSTP/STP compatible) can protect your mission-critical applications from network interruptions or temporary malfunctions with its fast recovery technology. CPGS-9080-C supports wide operating



temperature from -40°C to 70°C which can fulfill most of the requirement of operation environment. Except the Web-based interface, Telnet and console (CLI) configuration, CPGS-9080-C can also be managed centralized and conveniently by Open-Vision. Therefore, the switch is one of the most reliable choices for rolling stock and highly-managed Ethernet application.

- O-Ring: O-Ring is ORing's proprietary redundant ring technology, with recovery time of less 30 milliseconds and up to 250 nodes. The O-Ring redundant ring technology can protect mission-critical application from network interruptions or temporary malfunction with its fast recover technology.
- O-Chain: O-Chain is the revolutionary network redundancy technology that provides the add-on network redundancy topology for any backbone network, O-Chain allows multiple redundant network rings of different redundancy protocols to join and function together as a larger and more robust compound network topology. O-Chain providing ease-of-use while maximizing fault-recovery swiftness, flexibility, compatibility, and cost-effectiveness in one set of network redundancy topology.
- MRP\*NOTE: Media Redundancy Protocol (MRP) is a data network protocol standardized by the IEC 62439-2. It allows rings of Ethernet switches to overcome any single failure with recovery time much faster than achievable with Spanning Tree Protocol.
- IP-based Bandwidth Management: The switch provides advanced IP-based bandwidth management which can limit the maximum bandwidth for each IP device. User can configure IP camera and NVR with more bandwidth and limit other device bandwidth.
- <u>Application-Based QoS</u>: The switch also supports application-based QoS. Application-based QoS can set highest priority for data stream according to TCP/UDP port number.
- <u>Device Binding Function</u>: ORing special Device Binding function can only permit allowed IP address with MAC address
  to access the network. Hacker cannot access the IP surveillance network without permission. It can avoid hacker
  from stealing video privacy data and attacking IP camera, NVR and controllers.
- Advanced DOS/DDOS Auto Prevention: The switch also provided advanced DOS/DDOS auto prevention. If there is any IP flow become big in short time, the switch will lock the source IP address for certain time to prevent the attack. It's hardware-based prevention so it can prevent DOS/DDOS attack immediately and completely.
- Modbus TCP: This is a Modbus variant used for communications over TCP/IP networks.
- IEEE 802.3az Energy-Efficient Ethernet: This is a set of enhancements to the twisted-pair and
  backplane Ethernet family of networking standards that will allow for less power consumption during periods of low
  data activity. The intention was to reduce power consumption by 50% or more.



Network connection

<sup>\*</sup>NOTE: This function is available by request only.

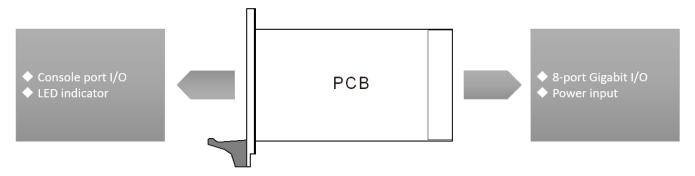
### **Open-Vision**

ORing's switches are intelligent switches. Different from other traditional redundant switches, ORing provides a set of Windows Utility (Open-Vision) for user to manage and monitor all of industrial Ethernet switches on the industrial network.



Commander Host Monitor Topology View

## I/O Functional



#### **Console Port Pin Definition**

PC (male) pin assignment	RS-232 with DB9 (female) pin assignment (RJ45 to DB9 cable)	RJ 45 pin assignment
Pin #2 RxD	Pin #2 TxD	Pin #2 TxD
Pin #3 TxD	Pin #3 RxD	Pin #3 RxD
Pin #5 GND	Pin #5 GND	Pin #5GND

#### **Backplane Pin Definition**

25	GND	+5V	NC	NC	+3.3V	+5V	GND	
24	GND	NC	+5V	5V (VIO)	NC	NC	GND	
23	GND	+3.3V	NC	NC	+5V	NC	GND	J1
22	GND	NC	GND	+3.3V	NC	NC	GND	JI
21	GND	+3.3V	NC	NC	NC	NC	GND	
20	GND	NC	GND	5V (VIO)	NC	NC	GND	

GND

NC

	GIVD	13.50	140	IVC	GIVE	IVC	GIVD	
18	GND	NC	GND	+3.3V	NC	NC	GND	
17	GND	+3.3V	NC	NC	GND	NC	GND	
16	GND	NC	GND	5V (VIO)	NC	NC	GND	
15	GND	+3.3V	NC	NC	GND	NC	GND	
14					•			
13			ŀ	KEY AREA				
12								
11	NC	NC	NC	NC	NC	NC	NC	
10	NC	NC	NC	NC	NC	NC	NC	
9	NC	NC	NC	NC	NC	NC	NC	
8	NC	NC	NC	NC	NC	NC	NC	
7	NC	NC	NC	NC	NC	NC	NC	
6	NC	NC	NC	NC	NC	NC	NC	
5	NC	NC	NC	NC	NC	NC	NC	
4	NC	NC	NC	NC	NC	NC	NC	
3	NC	NC	NC	NC	NC	NC	NC	
2	NC	NC	NC	NC	NC	NC	NC	
1	NC	NC	NC	NC	NC	NC	NC	
Pin	Z	A	В	С	D	E	F	
	-			1	•	1		
22	GND	NC	STxD	GND	NC	SRxD	GND	
21	GND	NC	NC	GND	NC	NC	GND	
20	GND	LED5_0	LED5_1	GND	LED7_0	LED7_1	GND	
19	GND	LED4_0	LED4_1	GND	LED6_0	LED6_1	GND	
18	GND	LED1_0	LED1_1	GND	LED3_0	LED3_1	GND	
17	GND	LED0_0	LED0_1	GND	LED2_0	LED2_1	GND	
16	GND	P7_A_P	P7_A_N	GND	P7_C_P	P7_C_N	GND	
15	GND	P7_B_P	P7_B_N	GND	P7_D_P	P7_D_N	GND	
14	GND	P6_A_P	P6_A_N	GND	P6_C_P	P6_C_N	GND	32
13	GND	P6_B_P	P6_B_N	GND	P6_D_P	P6_D_N	GND	
12	GND	P5_A_P	P5_A_N	GND	P5_C_P	P5_C_N	GND	
11	GND	P5_B_P	P5_B_N	GND	P5_D_P	P5_D_N	GND	
10	GND	P4_A_P	P4_A_N	GND	P4_C_P	P4_C_N	GND	
9	GND	P4_B_P	P4_B_N	GND	P4_D_P	P4_D_N	GND	
8	GND	P3_A_P	P3_A_N	GND	P3_C_P	P3_C_N	GND	
7	GND	P3_B_P	P3_B_N	GND	 P3_D_P	P3_D_N	GND	
						+	1	1

19

6

**GND** 

P2\_A\_P

P2\_A\_N

GND

P2\_C\_P

GND

+3.3V

NC

NC

GND

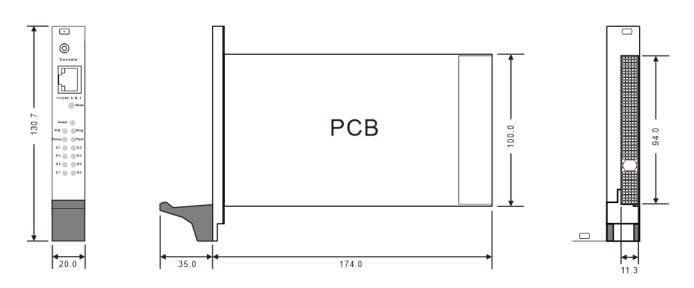
**GND** 

P2\_C\_N

5	GND	P2_B_P	P2_B_N	GND	P2_D_P	P2_D_N	GND	
4	GND	P1_A_P	P1_A_N	GND	P1_C_P	P1_C_N	GND	
3	GND	P1_B_P	P1_B_N	GND	P1_D_P	P1_D_N	GND	
2	GND	P0_A_P	P0_A_N	GND	P0_C_P	P0_C_N	GND	
1	GND	P0_B_P	P0_B_N	GND	P0_D_P	P0_D_N	GND	
Pin	Z	A	В	С	D	E	F	

### Dimension

#### Unit=mm



## Specifications

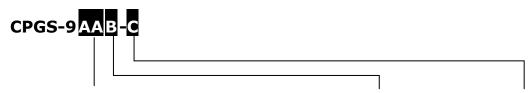
ORing Switch Model	CPGS-9080-C	
Physical Ports		
10/100/1000Base-T(X) Ports Auto MDI/MDIX	8-port with CompactPCI interface (PICMG 2.0 compatible)	
Technology		
	IEEE 802.3 for 10Base-T	
	IEEE 802.3u for 100Base-TX	
	IEEE 802.3ab for 1000Base-T	
	IEEE 802.3x for Flow control	
	IEEE 802.3ad for LACP (Link Aggregation Control Protocol)	
Ethernet Standards	IEEE 802.1D for STP (Spanning Tree Protocol)	
Ethernet Standards	IEEE 802.1p for COS (Class of Service)	
	IEEE 802.1Q for VLAN Tagging	
	IEEE 802.1w for RSTP (Rapid Spanning Tree Protocol)	
	IEEE 802.1s for MSTP (Multiple Spanning Tree Protocol)	
	IEEE 802.1x for Authentication	
	IEEE 802.1AB for LLDP (Link Layer Discovery Protocol)	
MAC Table	8k	
Priority Queues	8	
Processing	Store-and-Forward	

	Switching latency: 7 us
Switch Properties	Switching bandwidth: 16Gbps  Max. Number of Available VLANs: 4096
Switch Properties	IGMP multicast groups: 128 for each VLAN
	Port rate limiting: User Define
Jumbo frame	Up to 9.6K Bytes
	Device Binding security feature
	Enable/disable ports, MAC based port security
	Port based network access control (802.1x)
Security Features	VLAN (802.1Q) to segregate and secure network traffic
	Radius centralized password management
	SNMPv3 encrypted authentication and access security  Https / SSH enhance network security
	STP/RSTP/MSTP (IEEE 802.1D/w/s)
	Redundant Ring (O-Ring) with recovery time less than 30ms over 250 units
	TOS/Diffserv supported
	Quality of Service (802.1p) for real-time traffic
	VLAN (802.1Q) with VLAN tagging
	IGMP Snooping
Software Features	IP-based bandwidth management
	Application-based QoS management DOS/DDOS auto prevention
	Port configuration, status, statistics, monitoring, security
	DHCP Server/Client/Relay
	SMTP Client
	Modbus TCP
	O-Ring
Network Redundancy	O-Chain
Network Reddinancy	MRP*NOTE
	MSTP (STP / RSTP compatible)
RS-232 Serial Console Port	RS-232 in RJ45 connector with console cable. 115200bps, 8, N, 1
LED Indicators	
Power indicator (Power)	Green: Power LED x 1
Status Indicator (STA)	Green: Ethernet status indicator
R.M. indicator (R.M)	Green: Indicate system operated in O-Ring Master mode
Ring indicator (Ring)	Green: Indicate system operated in O-Ring mode
Fault indicator (Fault)	Amber: Indicate unexpected event occurred
10/100/1000Base-T(X) port indicator	Green for port Link/Act.
Power	
Power Input	CompactPCI bus powered (5VDC)
Power Consumption (Typ.)	6.2Watts
Overload Current Protection	Present
Physical Characteristic	
Dimension (W x D x H)	20 (W) x 209 (D) x 130.7 (H)mm (0.79 x 8.23 x 5.15 inch)
Weight (g)	224g
Environmental	
Storage Temperature	-40 to 85°C (-40 to 185°F)
Operating Temperature	-40 to 70°C (-40 to 158°F)
Operating Humidity	5% to 95% non-condensing
, ,	3.70 to 35.70 from conditioning
Regulatory Approvals	CF FMC (FN FF024 FN FF022) FCC Part 452
EMC	CE EMC (EN 55024, EN 55022), FCC Part 15B
EMI	EN 55022, CISPR32, EN 61000-3-2, EN 61000-3-3, FCC Part 15B, CISPR Class A
EMS	EN 55024, (IEC61000-4-2 (ESD), IEC61000-4-3 (RS), IEC61000-4-4 (EFT), IEC61000-4-5 (Surge), IEC61000-4-6 (CS), IEC61000-4-8, IEC61000-4-11(DIP))
Shock	IEC 60068-2-27
Free Fall	IEC 60068-2-31
Vibration	IEC 60068-2-6

Safety	EN60950-1
MTBF (Telcordia SR-332 Issue 2: 25°C)	792,718.3187 hrs.
Warranty	5 years

<sup>\*</sup>NOTE: This function is available by request only.

### **Ordering Information**



Code Definition	10/100/1000Base-T(X) Port Number	Additional Port Number	CompactPCI Version
Option	- <b>08</b> : 8 ports	- <b>0</b> : 0 port	- C: PICMG 2.0 specification

Available	Model Name	Description
Model	CPGS-9080-C	3U CompactPCI EN50155 8-port managed Gigabit Ethernet switch with
	CFG3-9000-C	8x10/100/1000Base-T(X)

### Packing List

- CPGS-9080-C x 1
- ORing Tool CD Card x 1
- Quick Installation Guide x 1

• Console Cable x 1

### **Optional Accessories**

Open-Vision M500: Powerful Network Management Windows Utility Suit, 500 IP devices